## Stained Glass Windows of the Story of the Wise Men

variation of project idea from Janet McMaster

Level: All (preschoolers will need a lot of help)

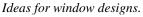
*Time: 15-30 minutes, with additional time needed if making a frame* 


## **Application Ideas**

This activity is well-suited to religious festivals such as Christmas and Easter.

Here are several ideas relating to the story of the wise men who followed the star to find the Lord:

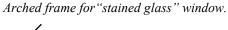
- The star of wonder
- Three wise men
- The wise men come before the Lord and Mary, His mother.
- Three gifts

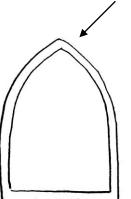


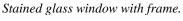





tracing paper coloring utensils (crayons, markers, *etc.*) pencil eraser construction paper or poster board scissors if needed tape









## Preparation

For little children, make the frame for the window ahead of time.

You may also wish to make frames ahead of time if you are teaching a large group of children and have limited time.

## Steps

- 1. Cut tracing paper to fit the frame.
- 2. With young children: Draw window design with black felt tip pen.
- 3. With older children: Make a pencil drawing of the window first and then go over the pencil lines with black felt tip pen.
- 4. Color in the "window panes" with bright colors.
- 5. Cut out the inside of the window frames.
- 6. Center and tape the window into the frame.